

795 East Main St. Cobleskill, NY 12043 518.234.2568

County Population: 32,192

Population for whom poverty status is determined:

Overall

30,841

Population Under 18 6,060

Population 25 & Over

22.180

Population over 65 5.533

Living In Poverty

Individuals

12.1% 3,728

Children (Under 18)

15.9% 963

Adults 25+

10.7% 2,367

Senior Citizens 65+

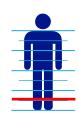
11.2% 620

Schoharie County

Schoharie County Community Action Program, Inc.


www.sccapinc.org

Race & **Poverty**

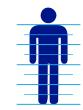


White

African American



Hispanic/Latino



11.9% (3,584)

Data Not Available

Data Not Available



Education & Poverty

Adult Population 25+ - 22,180



Educational Attainment

No Degree

13.2% (2,925) Total

24.5% (717) **Living in Poverty** **High School**

39.3% (8,727) Total

11.7% (1,018) **Living in Poverty** **Associate**

29.8% (6,605) Total

6.9% (459) **Living in Poverty** **Bachelors or Higher**

17.7% (3,923) Total

4.4% (173) **Living in Poverty**



Employment & Poverty

Unemployment

Median Income

\$34,218

Living Wage for 1 Adult, 1 Child

> Household \$21.08

Median Income w/High School Diploma \$30,386

> **Hourly Wage for** FMR, 2 BR **Apartment**

\$17.87

Health



10.2% Unemployed

25.4%



15%

Gender & Poverty **High School Diploma**

Only

\$33,962



Median Median **Income Income**

\$23,481

US Poverty Rate: 15.9% • NYS Poverty Rate: 15.9%

Of Those Families with **Female Heads of Household**

and Children Present

37.5%

Live in Poverty